# AMERICAN PARENTS' VIEWS ON MOVIE RATINGS

**APRIL 2023** 

MOTION PICTURE ASSOCIATION CLASSIFICATION AND RATING ADMINISTRATION



## CONTENTS

- INTRO | STUDY OVERVIEW
  BACKGROUND, OBJECTIVES &
  METHODOLOGY
- 2 INTRO EXECUTIVE SUMMARY

- SECTION III
  RATINGS IN PRACTICE
- 6 APPENDIX

- section i perceptions of the film rating system.
- SECTION II
  CONTENT CONCERNS AND EVALUATION



#### INTRO

## STUDY OVERVIEW



## BACKGROUND & OBJECTIVES

The Classification and Rating Administration (CARA), a division of the Motion Picture Association (MPA), commissioned PSB Insights to conduct research to develop a comprehensive, quantitative view of U.S. parents' perceptions, attitudes and expectations regarding movie content and the film rating system.

CARA aims to ensure that their ratings framework reflects the views of parents regarding the presence of profane language, sex, nudity, violence, drug use, smoking, and other subjects that may be a source of concern for parents.

Please note that this research makes no assumptions about the rating system as it currently exists; rather, it seeks to understand parents' perceptions from an objective standpoint.



### MPA MOVIE RATING EXPLAINED

Established in 1968, the film rating system provides parents with the information needed to determine if a film is appropriate for their children.

Ratings are determined by the Classification and Rating Administration (CARA), via a board comprised of an independent group of parents.

#### RATING

Every film is assigned a rating (G, PG, PG-13, R, NC-17) that indicates its level of content so parents may decide if the movie is suitable for their children

## RATING

This language provides a more detailed explanation to parents of what the specific rating means

#### RATING DESCRIPTORS

This language is unique to each film and conveys the elements that caused its rating

PARENTS STRONGLY **CAUTIONED** 

126-18

Rated PG-13 for intense sequences of sci-fi violence and action throughout, language and some crude reference

Some Material May Be Inappropriate for Children Under 13







## MPA MOVIE RATINGS

Nothing that would offend parents **GENERAL GENERAL AUDIENCES AUDIENCES** for viewing by children Parents urged to give "parental **PARENTAL GUIDANCE** RATING BOX. FILL guidance." May contain some PG IN RATING material parents might not like for **SUGGESTED** their young children me Material May Not Be Suitable for Children Parents are urged to be cautious. **PARENTS STRONGLY** RATING BOX. FILL **PG-13** IN RATING Some material may be inappropriate **REASINS HERE CAUTIONED** for pre-teenagers Contains some adult material. RATING BOX. FILL IN Parents are urged to learn more RATING REASINS **RESTRICTED** about the film before taking their young children with them nder 17 Requires Accompanying Parent or Adult Guardian ADULTS ONLY **NO ONE 17 AND** RATING BOX. FILL IN **NC-17** Clearly adult. Children are not admitted **UNDER ADMITTED** No One 17 and Under Admitted 

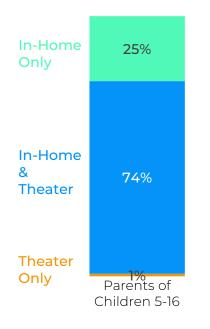




#### **METHODOLOGY**

- Format: 20min. online survey, including an interactive rating scenario
- ▶ Interviews Conducted: September 22<sup>nd</sup> October 10<sup>th</sup>, 2022
- Market: United States
- **Audience**: N=1,500 parents of children aged 5-16, where both parent and child have watched a movie in the past 6 months, either in theater or in-home (any platform)
- Nationally representative sample based on parental age, gender, race/ethnicity, and region
- Natural fallout of household size and composition, including distribution of age/gender of child
- Natural fallout of specific in-home movie consumption platform
- No sensitive industry (advertising, market research)

#### MOVIE VIEWERSHIP INCIDENCE | PAST 6 MONTHS









#### **INTRO**

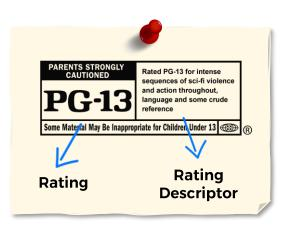
## EXECUTIVE SUMMARY



#### **EXECUTIVE SUMMARY**

#### PERCEPTIONS OF THE FILM RATING SYSTEM

- Familiarity with the MPA rating and rating descriptors is high, with a strong majority of American parents finding both of them helpful and accurate.
  - Compared to parents of older children, parents of children aged 5-6 are the most likely to find the ratings helpful.
  - Parents in the South Atlantic region are the most likely to agree that the ratings are accurate vs. parents in other U.S. regions.
- Nearly all parents look up information on ratings and descriptors when considering a movie for their child to see, with about two-thirds learning from online sources. Streaming services and movie trailers or previews are the next most used sources of information.
- The current rating system does a good job advising parents on all content categories, particularly sexual content, violence, and profane language.
  - A majority of parents felt that the movies they had seen in the past year had the appropriate rating.
- Most parents are at least somewhat familiar with the process in which movies are rated. Even more find that the process meets their expectations.
- Few parents have encountered a trailer or preview that was incompatible with the movie it preceded.



#### **EXECUTIVE SUMMARY**

#### **CONTENT CONCERNS & EVALUATION**

- Parents are most concerned with graphic sexual content, nudity, sexual assault, use of hard drugs, suicide and use of the "N-word" appearing in movies their children would see.
  - These content types are the most likely to be considered inappropriate for PG-13 movies. Conversely, a majority of parents find most content types tested appropriate for an R rating, although the "N-word" generates the least consensus.
  - On average, parents in the Southern U.S., particularly in the South Atlantic, report higher levels of concern about content types than those in other regions.
- When tasked to evaluate movie descriptions as a rater would, parents give sexual content the strongest ratings (likely R), with score intensity climbing when both sex and nudity are shown.
- Violence generates the widest range of potential ratings that parents could give. Violence type, graphicality and quantity play an important role in how strong the rating should be.
  - For example, parents give a middle PG-13 rating to sword/knife violence, but sexual assault likely garners an R rating.
  - ▶ Quantity drives greater impact on sexual assault, assault weapons and domestic violence while graphicality impacts sexual assault and self-harm the most.



#### **EXECUTIVE SUMMARY**

#### **CONTENT CONCERNS & EVALUATION CONT'D.**

- In terms of their views on language:
  - In the context of strong language tested, most parents find that R would be an appropriate rating for the "F-word," although 40% would rate a movie containing the "F-word" at PG-13.
  - When applying ratings to movie descriptions as a rater would, parents assign a strong PG-13 rating to the presence of the "F-word." More uses of the word yield higher rating scores between strong PG-13 and weak R.
  - Parents find the "N-word" appropriate at an R rating. Compared to all other strong language tested, however, some still feel the "N-word" is inappropriate even for R-rated content.



#### **SECTION I**

## PERCEPTIONS OF THE FILM RATING SYSTEM

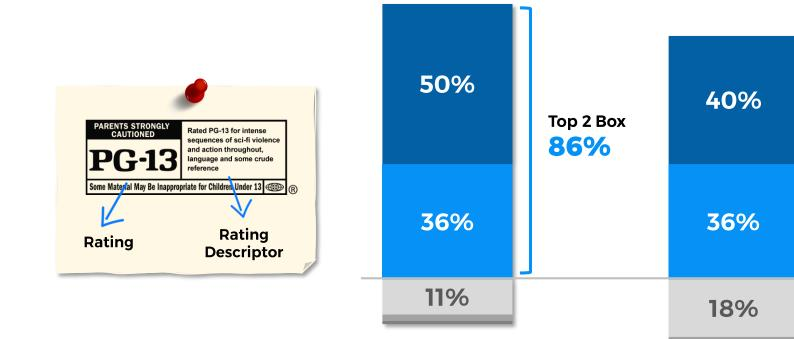


12

#### Familiarity with both the MPA rating and rating descriptors is high

FAMILIARITY WITH THE MPA RATING AND RATING DESCRIPTORS

Base: Total Parents



Rating



Top 2 Box

**77%**\*

**Rating Descriptors** 

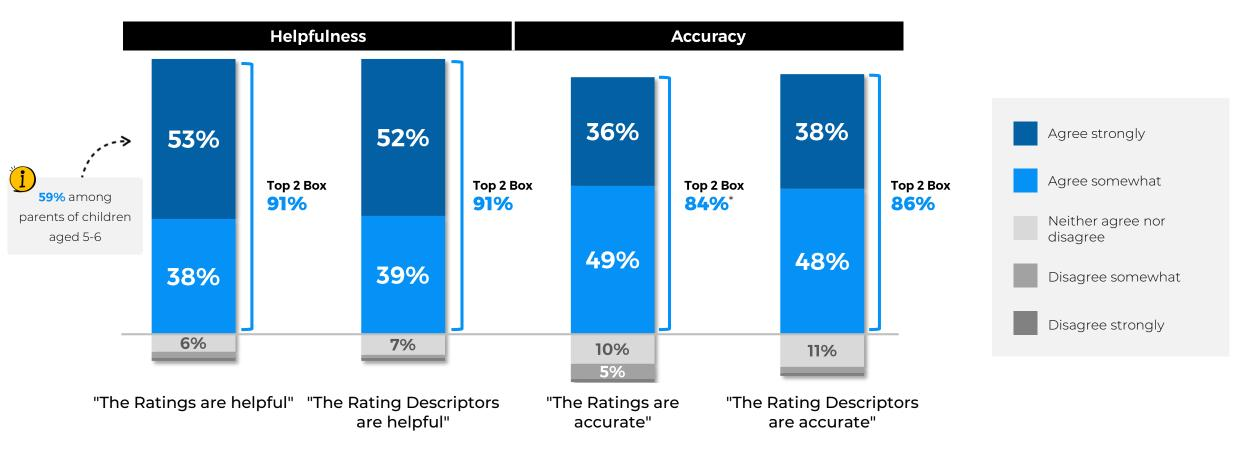


Ouestion

#### A strong majority find ratings and the rating descriptors helpful and accurate

#### PERCEPTIONS OF THE MPA RATING AND RATING DESCRIPTORS

Base: Total Parents





<sup>\*</sup> Top 2 Box total based on sum of agree strongly/somewhat including decimals. Individual values may not add exactly due to rounding. How much do you agree or disagree with each of the following statements?

ACCURACY OF RATINGS | BY REGION

TOP 2 BOX

(% AGREE SOMEWHAT/STRONGLY)
"THE RATINGS ARE ACCURATE"

Base: Total Parents

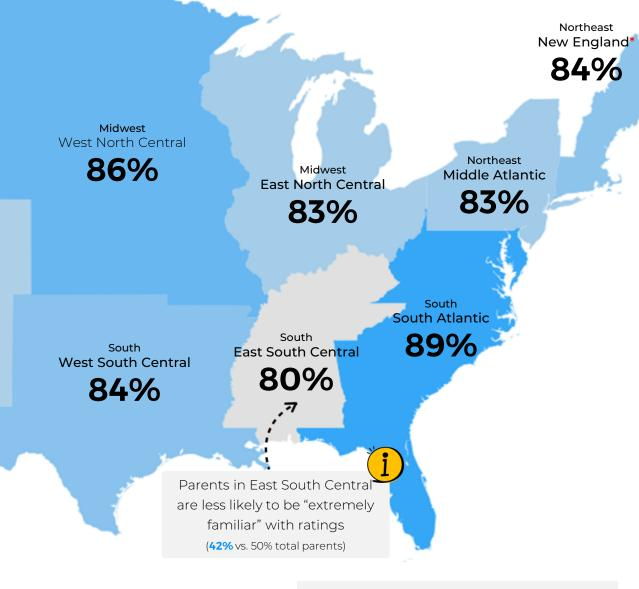
West Pacific

85%

West Mountain

82%

Most parents (84%) agree that the film ratings are accurate, particularly parents in the South Atlantic



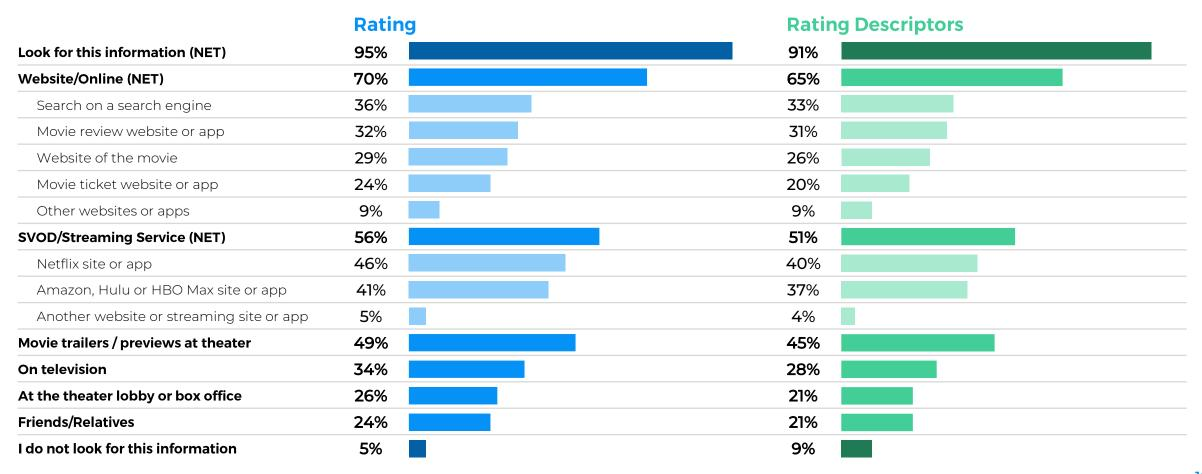
Lowest Highest



Nearly all parents look up information on ratings and descriptors when considering a movie for their child to see; most learn via online sources, streaming services or movie trailers

SOURCES OF INFORMATION FOR THE MPA RATING AND RATING DESCRIPTORS

Base: Total Parents





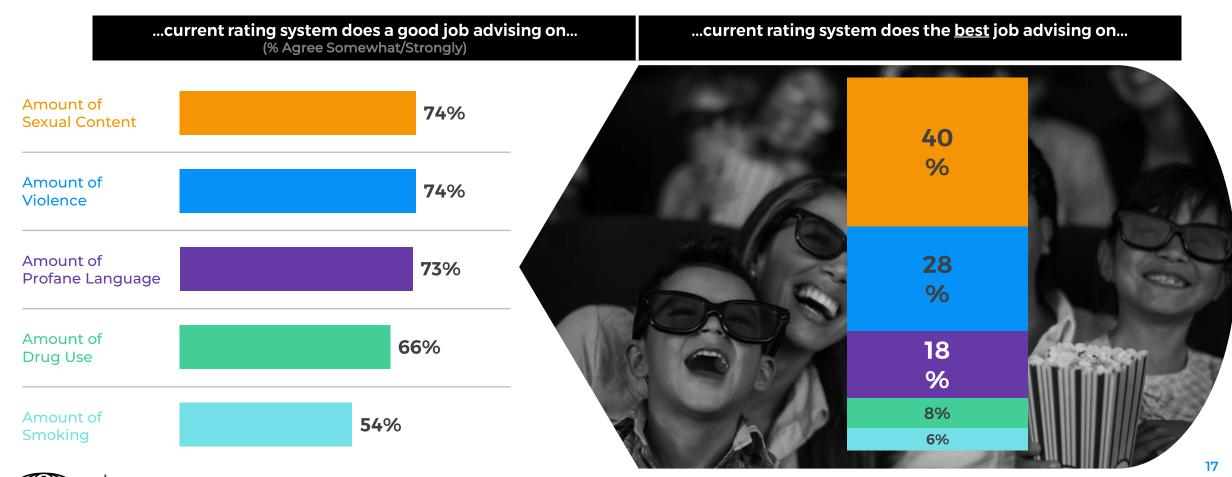


Ouestion

## The current rating system does a **good job advising parents on sexual content, violence**, and **profane language**

PERCEPTIONS OF THE CURRENT MPA RATING SYSTEM

Base: Total Parents



How much do you agree or disagree that the current rating system does a good job of advising you on...

And which of the following content areas do you feel the current rating system does the best job of advising you on?



of parents felt that the movies they had seen in the past year had the appropriate movie rating

...but among the few who felt otherwise, roughly 1 in every 4 movies they saw were not rated appropriately













Movie with an appropriate rating

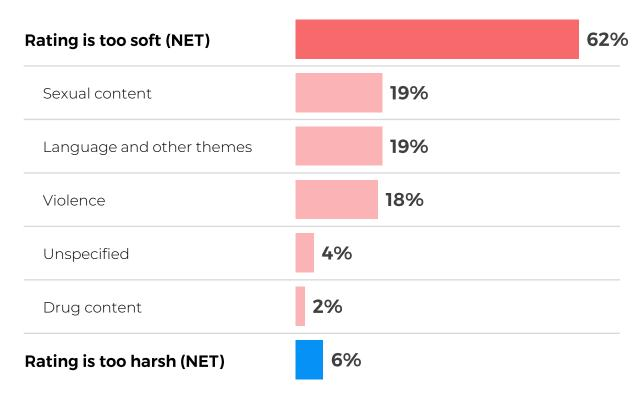
It's such a dark movie overall and the violence is partially shown and mostly implied but pervasive. I admit it's a rough one to rate but I would not want my 10-year-old watching, even though there is little to no blood

- Dad of 10 year-old daughter, Middle Atlantic

## For movies that parents felt were not rated appropriately, **most considered the rating** "too soft"

REASONS FOR LACK OF APPROPRIATE MOVIE RATING

Base: Parents who have seen a movie that did not have the appropriate movie rating



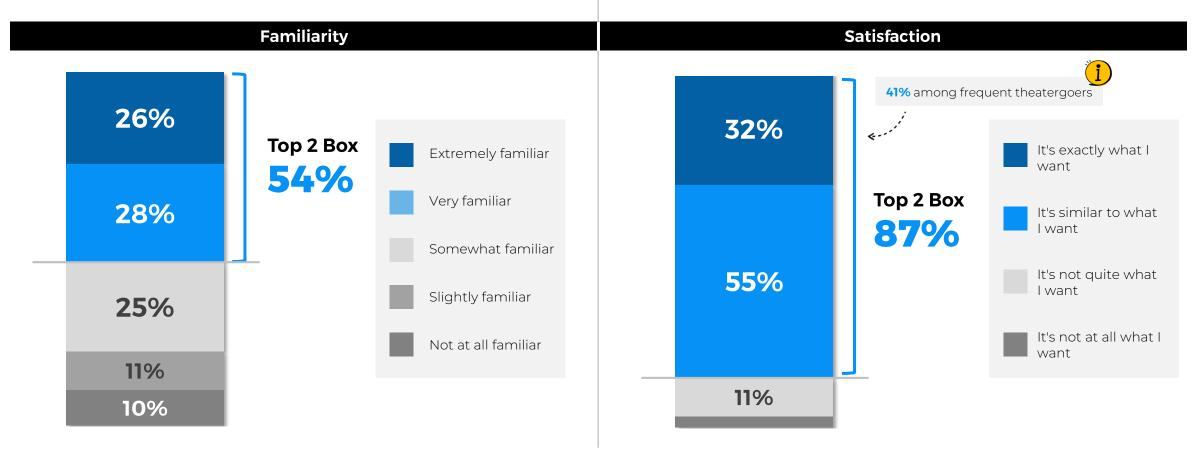


What are some reasons why you think they did not have an appropriate movie rating?

#### Most parents are generally familiar and satisfied with the current approval process for trailers and previews

MPA APPROVAL PROCESS FOR TRAILERS & PREVIEWS BEFORE COMPATIBLE FEATURES

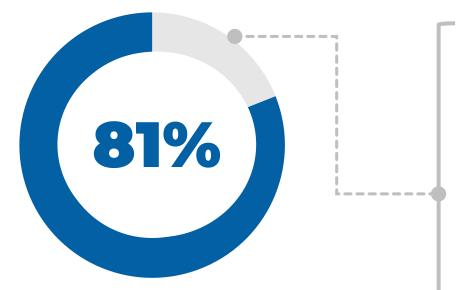
Base: Total Parents








#### Most parents report that the previews and trailers preceding features are compatible



of parents say trailers or previews they have seen in the past 12 months were compatible with the movie they were preceding ... still, among the few who report having seen incompatible trailers or previews, most (about **2** in **3** trailers) were **compatible** with the movie they preceded

AVG. # OF TRAILERS/PREVIEWS SEEN | PAST 12 MONTHS Base: Parents who report having seen incompatible trailers/previews





















Incompatible trailer/preview



Compatible trailer/preview



#### **SECTION II**

## CONTENT CONCERNS AND EVALUATION



#### **CONTENT CONCERNS AND EVALUATION**

#### American parents are most concerned about graphic sex scenes, sexual assault, full nudity, use of hard drugs, suicide, and use of the "N-word"

#### **CONTENT CONCERNS**

INDIVIDUAL CONTENT TYPES TOP 2 BOX (% VERY/EXTREMELY CONCERNED)

Base: Total Parents

iraphic sex scenes	76%	Average Result Within This List
exual assault	<b>75</b> %	Underage partying
Full male nudity	73%	Disturbing/scary images
Full female nudity	69%	Marijuana use by an adult
Use of hard drugs	69%	Horror violence
Suicide	67%	Use of the "F-word"
Use of the "N-word"	62%	Realistic violence
Racially-motivated violence	61%	Crude language
Underage marijuana use	<b>57</b> %	Vaping
Graphic violence	54%	Off-color humor
Gun violence	53%	Tobacco use by an adult
Partial nudity	53%	War/battle violence
Non-graphic sex scenes	52%	Use of the "S-word"
Brief nudity	52%	Action/fantasy violence
Alcohol abuse	52%	Use of the "A-word"
Underage tobacco use	52%	Toilet humor
Suggestive sexual innuendo	51%	Cartoon violence



around content in movies that their children would see







#### CONTENT APPROPRIATENESS (PG-13 RATING)

INDIVIDUAL CONTENT TYPES

Base: Total Parents

	Somewhat Inappropriate/ Not Appropriate At All <sup>1</sup>	Somewhat Appropriate/ Appropriate <sup>2</sup>
Full male nudity	74%	24%
Full female nudity	72%	26%
Sexual assault	71%	26%
Graphic sex scenes	71%	27%
Use of the "N-word"	70%	27%
Use of hard drugs	70%	28%
Suicide	67%	30%
Underage marijuana use	67%	31%
Racially-motivated violence	63%	34%
Underage tobacco use	62%	35%
Use of the "F-word"	62%	36%
Brief nudity	59%	39%
Partial nudity	58%	40%
Graphic violence	58%	40%
Gun violence	56%	42%
Average Result Within This List	55%	42%
Marijuana use by an adult	55%	42%

		Somewhat Inappropriate/ Not Appropriate At All <sup>1</sup>	Somewhat Appropriate/ Appropriate <sup>2</sup>
	Underage partying	55%	43%
	Alcohol abuse	54%	43%
	Horror violence	53%	44%
	Disturbing/scary images	53%	45%
	Crude language	52%	46%
	Non-graphic sex scenes	52%	46%
	Realistic violence	50%	48%
	Suggestive sexual innuendo	50%	48%
	Vaping	50%	46%
	Off-color humor	47%	49%
Σ .	Use of the "S-word"	45%	53%
More	Tobacco use by an adult	43%	54%
ΑσΑ	Use of the "A-word"	38%	59%
gor	War/battle violence	38%	60%
Appropriate	Cartoon violence	38%	60%
	Toilet humor	36%	60%
	Action/fantasy violence	35%	62%



23



<sup>&</sup>lt;sup>1</sup>% Somewhat Inappropriate/Not Appropriate At All Content types ranked by % Somewhat Inappropriate/Not Appropriate At All <sup>2</sup> % Somewhat Appropriate/Appropriate

Total Parents (1,500)

While parents find most of the listed content types appropriate for an R rating, the "N-word" generates the least consensus

#### CONTENT APPROPRIATENESS (R RATING)

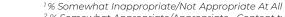
INDIVIDUAL CONTENT TYPES

Base: Total Parents

	Somewhat Inappropriate/ Not Appropriate At All <sup>1</sup>	Somewhat Appropriate/ Appropriate <sup>2</sup>	
Use of the "N-word"	43%	54%	
Underage tobacco use	37%	60%	
Full male nudity	37%	61%	
Sexual assault	36%	62%	
Underage marijuana use	35%	62%	
Suicide	33%	64%	
Full female nudity	33%	65%	
Racially-motivated violence	32%	65%	
Underage partying	31%	66%	
Use of hard drugs	31%	67%	
Graphic sex scenes	31%	68%	
Off-color humor	28%	68%	
Vaping	27%	69%	
Cartoon violence	27%	70%	
Average Result Within This List	27%	71%	
Alcohol abuse	26%	<b>71</b> %	
Toilet humor	25%	71%	

	Tobacco use by an adult	Somewhat Inappropriate/ Not Appropriate At All <sup>1</sup> 24%	Somewhat Appropriate/ Appropriate <sup>2</sup>
	Crude language	24%	75%
	Gun violence	23%	75%
	Marijuana use by an adult	23%	<b>7</b> 5%
	Partial nudity	23%	76%
	Use of the "A-word"	22%	76%
	Use of the "F-word"	22%	76%
	Use of the "S-word"	22%	76%
	Disturbing/scary images	22%	76%
	Non-graphic sex scenes	22%	76%
3	Graphic violence	21%	76%
More Appropriate	Suggestive sexual innuendo	21%	76%
App	Brief nudity	22%	77%
ropi	Realistic violence	21%	77%
riate	Horror violence	20%	78%
	War/battle violence	18%	79%
	Action/fantasy violence	18%	80%





<sup>&</sup>lt;sup>2</sup> % Somewhat Appropriate/Appropriate Content types ranked by % Somewhat Appropriate/Appropriate

Total Parents (1,500)





Question

#### **CONTENT CONCERNS AND EVALUATION**

## Parents in the **Southern U.S.**, particularly in the South Atlantic, **report higher levels of concern about content types** than those in other regions

CONTENT CONCERNS | BY REGION

AVERAGE ACROSS CONTENT TYPES

TOP 2 BOX (% VERY/EXTREMELY CONCERNED)

Base: Total Parents



		Northeast Midwest		South			West			
	8				The same of the sa	The state of the s				
	Total Parents	New England*	Middle Atlantic	West North Central	East North Central	West South Central	East South Central	South Atlantic	Pacific	Mountain
Sexual Content	61%	58%	58%	57%	58%	65%	61%	64%	63%	61%
Substance Use	55%	51%	53%	53%	49%	60%	57%	61%	55%	56%
Violence	50%	42%	50%	50%	45%	53%	49%	53%	54%	51%
Smoking	44%	41%	43%	45%	38%	48%	39%	49%	46%	45%
Profane Language	41%	34%	39%	39%	36%	43%	41%	47%	43%	41%





Base

#### **CONTENT CONCERNS AND EVALUATION**

## Most language terms tested, except for the "F-word" and "N-word", are considered appropriate for PG-13 movies

APPROPRIATE RATING FOR STRONG LANGUAGE | Ranked by PG-13

Base: Total Parents

**70%** of parents selected PG or lower as an appropriate rating for "Crap!"

	G	PG	PG-13	R	NC-17
"Crap!"	29%	70% Ľ	93%	99%	100%
"Damn!"	14%	51%	88%	98%	100%
"Jesus Christ!"	20%	48%	83%	97%	100%
A variation on the "F-word" (e.g., "freaking", "friggin")	13%	44%	80%	98%	100%
Someone showing the middle finger	6%	28%	79%	98%	100%
"A-word"	6%	26%	74%	98%	100%
"S-word"	5%	25%	<b>72</b> %	98%	100%
"Goddamn!"	8%	31%	69%	96%	100%
"F-word"	3%	10%	40%	96%	100%
"N-word"	4%	11%	32%	86%	100%



At **86%**, some still feel the "N-word" is inappropriate even for R-rated content (compared to 96-99% for all other strong language tested)

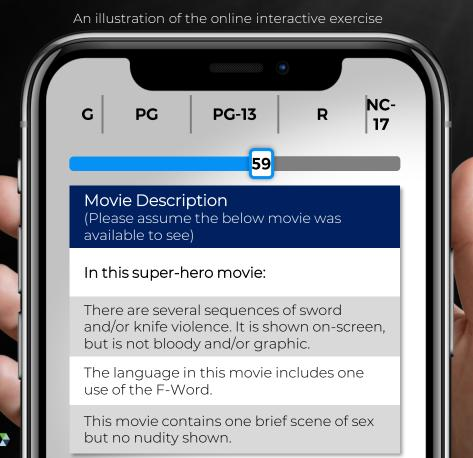
## SECTION III RATINGS IN PRACTICE



#### **RATINGS IN PRACTICE**

#### RATINGS IN PRACTICE: EXERCISE EXPLAINED

- Over a series of screens, parents evaluated 16 hypothetical movies, with descriptions detailing the movie's genre, violence, language and sexual content/nudity.
- ► Respondents evaluated each hypothetical movie description and assigned it a movie rating G through NC-17, where a 1- to 100-point scale corresponded to stronger intensity within each ratings level.



Results were analyzed to estimate a ratings score and measure the impact of each attribute mentioned in the descriptions.

Rating		<b>Point Scale</b>
G		1-9
	Weak	10-18
PG	Middle	19-27
	Strong	28-36
	Weak	37-45
PG-13	Middle	46-54
	Strong	55-63
	Weak	64-72
R	Middle	<b>73-81</b>
	Strong	82-90
NC-17		91-100

#### **RATINGS IN PRACTICE**

#### **CATEGORIES AND ATTRIBUTES TESTED**

Catagory	Attribute	Level	
Category	Attribute		
	Quantity	There is one scene of	
		There are several sequences of	
		There is frequent and pervasive	
		Sexual assault, including rape	
		Torture and mutilation	
		Self-harm and/or suicide	
	Type	Gun violence	
		Assault weapons violence	
Violence		Domestic violence	
Violetice		Sword and/or knife violence	
		Not shown on-screen, but it is mentioned or discussed	
		Not shown on-screen, but aftermath is shown	
	Graphicality	Shown on-screen, but not bloody and/or graphic	
		Shown on-screen, and is somewhat bloody	
		Shown on-screen, and is graphic and/or bloody	
	Motivation	Motivated by race	
	Motivation	(Motivation was not shown)	

Category	Attribute	Level
Sexual Content / Nudity	Content	Artwork depicting a nude figure (painting, sculpture etc.) Brief nudity (e.g., woman's bare breasts) One brief scene of sex but no nudity shown One scene of sex with nudity One scene of oral sex Full frontal nudity Strong sexual content and nudity throughout Explicit scenes of sexual intercourse
Profane Language	F-Word	One use of the F-Word Two uses of the F-Word Three uses of the F-Word Five uses of the F-Word Ten uses of the F-Word 25 or more uses of the F-Word
Movie Genre	Movie Genre	Documentary or movie depicting real events Superhero movie Romantic comedy Animated movie Action movie Movie (genre was not shown)



#### **RATINGS IN PRACTICE | VIOLENCE**

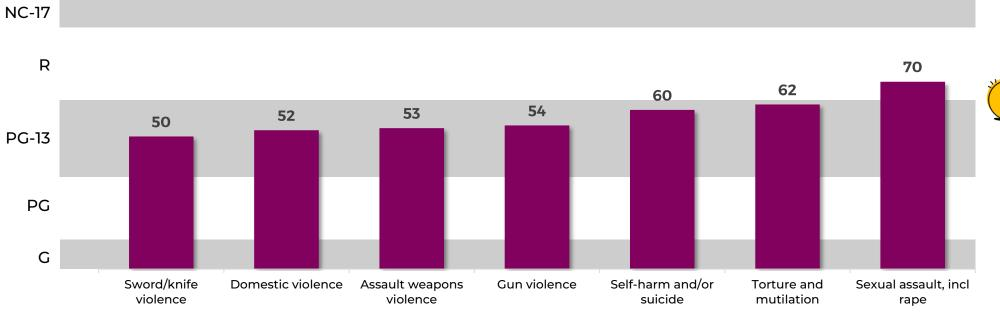
Parents rate violence types widely, from sword/knife violence at a likely middle PG-13 rating to sexual assault, which likely garners an R rating

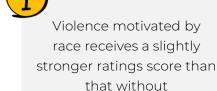
#### **VIOLENCE TYPE MAIN EFFECT**

Base: Total Parents



Movie genre did not have a strong effect on parents' rating scores. Parents do give minor allowances to the superhero genre







se Total Pare restion Please inc

Total Parents (1,500)

Please indicate on the above scale where you would rate this movie based on the below descriptions?

Model Assumptions Movie genre not shown. All other attributes off.
Ratings Score Numerical values reflect the average given to a

#### **RATINGS IN PRACTICE | VIOLENCE**

#### Graphicality has the most impact on depictions of sexual assault and self-harm

#### INTERACTION BETWEEN VIOLENCE TYPE AND GRAPHICALITY

Base: Total Parents







#### **RATINGS IN PRACTICE | VIOLENCE**

#### Quantity drives greater impact on sexual assault, assault weapons and domestic violence

Parents are generally more tolerant of sword/knife violence compared to other violence types, but give it higher scores once it is "frequent and pervasive"

#### INTERACTION BETWEEN VIOLENCE TYPE AND QUANTITY

Base: Total Parents





Total Parents (1,500)

Analysis Note

Please indicate on the above scale where you would rate this movie based on the below descriptions?

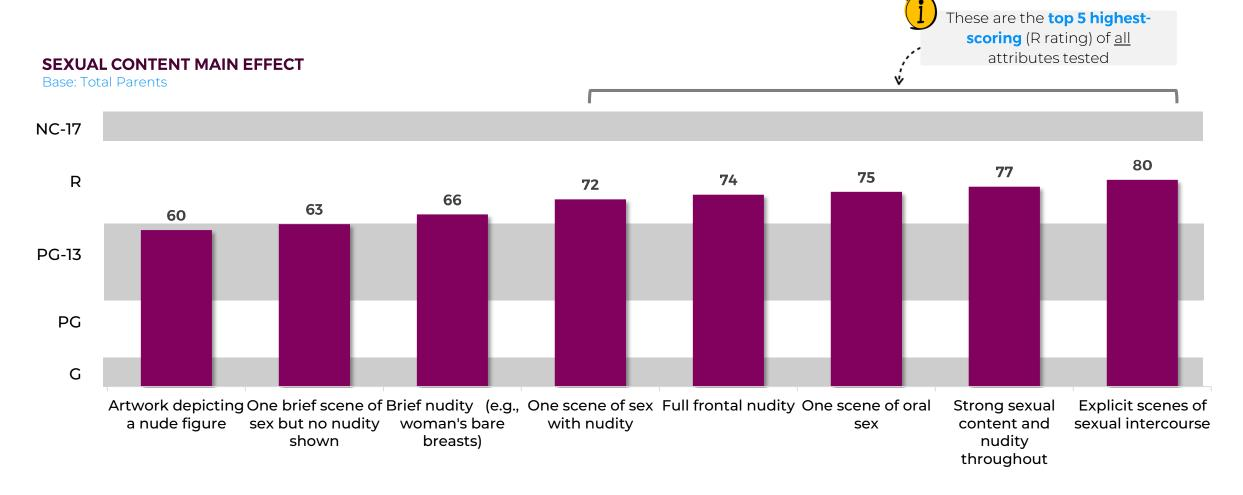
Movie general shown, All other attributes off.

Model Assumptions Movie genre not shown. All other attributes off.

This chart illustrates the interaction between two attributes. When dots are clustered tightly together, small differences in rating scores or changes in order are immaterial and should be given less weight in analysis. Observations should focus on dots spread over a wider range.

#### **RATINGS IN PRACTICE | SEXUAL CONTENT**

**Nudity and explicit sex scenes,** including those of oral sex, **garner an R rating** Score intensity grows when both sex and nudity are shown





Ratings Score

#### **RATINGS IN PRACTICE | LANGUAGE (F-WORD)**

## Parents assign a strong PG-13 rating to the presence of the "F-word," with more uses of the word yielding higher rating scores between strong PG-13 and weak R

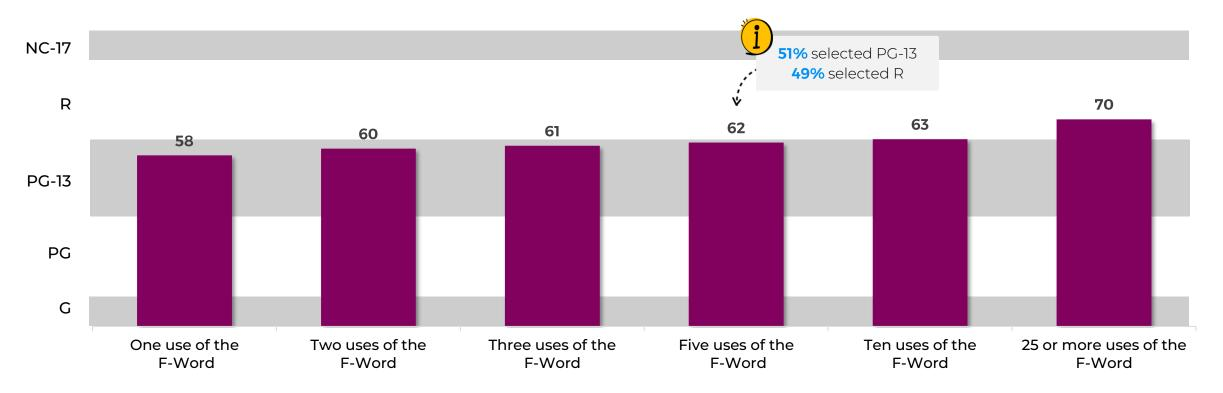
At five uses of the "F-word," parents are evenly split between PG-13 and R

#### LANGUAGE (F-WORDS) MAIN EFFECT

Base

Ratings Score

Base: Total Parents





## APPENDIX



#### **APPENDIX**

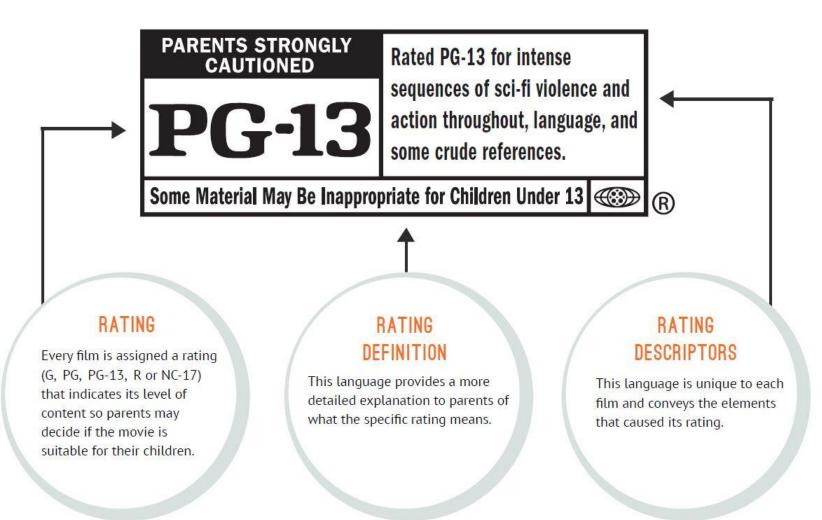
### SAMPLE COMPOSITION

	_
Gender	Parents
Male	50%
Female	50%
Age	
18-24	2%
25-34	22%
35-44	43%
45-54	25%
55-64	7%
65+	1%
Region	
Northeast	18%
New England	3%
Middle Atlantic	15%
Midwest	24%
West North Central	<b>7</b> %
East North Central	16%
South	36%
West South Central	11%
East South Central	6%
South Atlantic	20%
West	22%
Pacific	12%
Mountain	10%

Ethnicity	Parents
White/Caucasian	<b>67</b> %
Black or African-American	9%
Hispanic / Latino	15%
Asian / Other	9%
Education	
Secondary school / high school or lower	24%
Some college / university	32%
Bachelor's degree / university degree	31%
Graduate education (Master's, Ph.D., etc.)	13%
Employment	
Employed full-time (30+ hours per week)	65%
Employed part-time (less than 30 hours per week)	9%
Stay-at-home parent or caretaker	15%
Student	1%
Unemployed / not working	<b>7</b> %
Retired	3%
Income	
High (\$100K and over)	26%
Mid (\$60K-\$99K)	26%
Low (\$59K or under)	47%
Household Composition	
Parents of 1 Child	43%
Parents of 2 Children	37%
Parents of 3+ Children	21%



#### MPA RATING EXPLANATION as shown in the online survey





#### MPA RATING DESCRIPTIONS as shown in the online survey

#### GENERAL AUDIENCES





Nothing that would offend parents for viewing by children.

#### PARENTAL GUIDANCE SUGGESTED





Parents urged to give "parental guidance." May contain some material parents might not like for their young children.

#### PARENTS STRONGLY CAUTIONED





Parents are urged to be cautious. Some material may be inappropriate for pre-teenagers.

#### RESTRICTED





Contains some adult material.

Parents are urged to learn more about the film before taking their young children with them.

#### NO ONE 17 AND UNDER ADMITTED





Clearly adult. Children are not admitted.



#### MPA PREVIEW APPROVAL EXAMPLE as shown in the online survey



